



EVERYTHING YOU NEED TO KNOW





1. Getting started	2
2. Getting in touch with us	3
3. Paying your monthly contribution	4
Activating your Fedhealth Savings powered by the MediVault and transferring funds to your Wallet	5
5. Finding network providers in your area	6
6. Nominating your preferred GP	7
7. How to claim	8
8. How to get authorisation for a hospital event	9
9. How to access post-hospitalisation treatment paid from Risk	10
10. Getting authorisation for MRI and CT scans whether they're done in-hospital or not	10
11. Getting authorisation for a visit to the casualty ward	11
12. How to register on the Fedhealth Baby Programme	12
13. How to apply for the chronic disease benefit	13
14. How do I register with one of the Scheme's courier pharmacies to have my chronic medicine delivered to me?	14
15. How to register for Diabetes Care	15
16. Registering on the Fedhealth Oncology Programme (cancer)	16
17. How to register for AfA (HIV Management)	16
18. How to access the Weight Management Programme	17
19. How to access the Conservative Back and Neck Rehabilitation Programme	18
20. Contacting our Designated Service Providers for non-PMB hip and knee replacements	18
21. Who to call in case of an emergency	19
23. What to do when you've been in a car accident	19
23. How to use the SOS Call Me service	20
24. How to use the MediTaxi service	20
25. Making changes to your membership	21
26. Leaving the Scheme	24
27. How to report medical aid fraud, waste and abuse via the Whistle Blowers ethics hotline	
28. Important Fedhealth contact numbers and details	25

1. Getting started

Upon joining Fedhealth, you will receive:



An **SMS e-card**



A **welcome email** indicating your underwriting, or if any penalties are applicable



Download your e-card from the Fedhealth Family Room, Fedhealth Member App or WhatsApp service

To easily manage your Fedhealth membership wherever you are, we recommend that you register on the **Fedhealth Family Room** online member platform and/ or download the **Fedhealth Member App** from the Google Play or iStore. See the next page for more info.







2. Getting in touch with us

Over the course of your Fedhealth membership, you might need to get hold of the Scheme. Here are the various service channels you can use:

Fedhealth Family Room

Register on the Fedhealth Family Room, our online member portal, to help you:

- Manage every aspect of your membership like submitting claims and obtaining pre-authorisations
- Access the LiveChat functionality to have your medical aid questions answered during office hours without having to phone us. You can also get hospital and chronic disease authorisations using LiveChat.

Access the Fedhealth Family Room via **fedhealth.co.za** and register by following all the prompts to enjoy all the great features.

WhatsApp service

To access the WhatsApp service, just add 060 070 2479 to your contacts and type 'hi' to get the conversation started. You can access various pieces of information 24 hours, seven days a week, which includes:

- Accessing your e-card
- Downloading documents such as your membership and tax certificates
- Viewing and submitting claims

You can also speak to one of our agents during office hours.

Fedhealth Member App

The Fedhealth Member App, integrated with the Afrocentric Mobile Platform (AMP), allows members to manage their membership and health all on one device. On the app, you can:

- Submit and track claims
- Download important Scheme documents
- Request authorisations for hospital admissions and chronic medicine
- Book and attend virtual consultations
- Track your health's improvement through your Healthscore, and create a unique avatar
- Shop in the AVO online store and get various discounts

3. Paying your monthly contribution

Your monthly contribution must be paid to us by the third (3rd) day of each month. If we do not receive payment by the third day of the month, we will suspend your cover until we receive the contribution payment.

Our bank details

Account name: Fedhealth Medical Scheme

Bank: Nedbank
Branch code: 19-84-05

Account number: 1984 563 009

Payment of contributions

You can pay your monthly contributions by using one of the following methods:

- **Debit order:** the debit order will be deducted based on the date you selected upon joining the Scheme
- **EFT:** must be paid by the third day of the month
- Paid by your employer (depending on the employee benefits you enjoy)

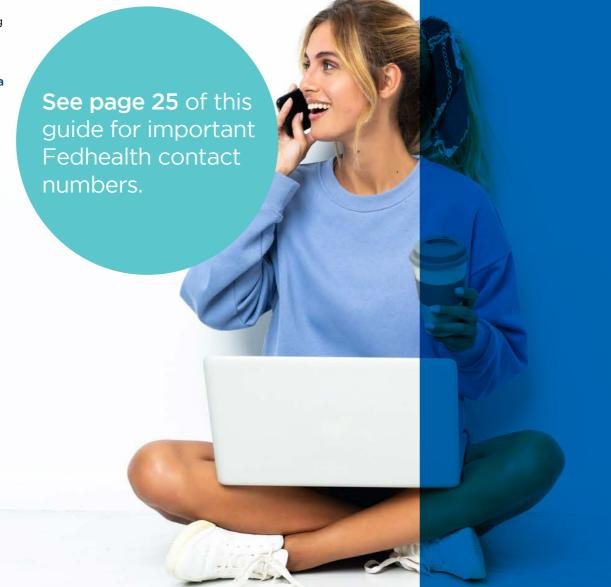
Arrears billing

Depending on what you selected when you joined Fedhealth, we can bill contributions in arrears. This means that the contribution for the current month is paid over at the end of the current month.

Advanced billing

Depending on what you selected when you joined Fedhealth, we can bill contributions in advance. This means that the contribution for the current month is paid in the beginning of the month.

Please use your membership number as reference when making a payment.



4. Activating your **Fedhealth Savings** powered by the MediVault and transferring funds into the Wallet

If you are on one of the flexi**FED** options, and have selected the flexible repayment structure, you only start paying for your day-to-day benefits once you've transferred funds from your MediVault to your Wallet.

How to activate your MediVault and transfer funds into your Wallet

There are various options available to you: 1. USSD

Use our free USSD line to activate your MediVault and transfer funds into your Wallet. This is an easy-to-use tool for any mobile phone device (not just smartphones). Below are the steps:

- Dial *134*999*membershipnumber#
- Follow the prompts on the screen
- Have your bank details close by: depending on your membership profile, we might request the information from you.
- Please note: the USSD line might time out because of network connectivity. The system will remember your transactions up to that point, which will allow you to continue where you've left off.
- Once you've activated the MediVault, you can proceed to transfer funds into your Wallet.

If you've already activated your MediVault, follow these steps to transfer funds into your Wallet:

- Dial *134*999*membershipnumber#
- Follow the prompts on the screen
- You can transfer amounts:
- In increments of R600, or
- The entire MediVault amount at once, or
- · Transfer what's remaining in your MediVault.

You can action multiple transfers, all depending on your day-to-day medical needs.

To make it easier, save the USSD code with your member number as a contact on your phone.

These transactions will be active immediately without additional transactions needed, so you can get your medication at the pharmacy without hassle.

2. Fedhealth Family Room

Login to the Fedhealth Family Room, go to the MediVault page and follow the prompts on the screen. The Fedhealth Family Room will also provide you with a transaction history as well as an instalment calculator to assist you with the decision on the amount you need to transfer. These transactions will be active immediately without additional transactions needed.

3. Fedhealth Member App

You can also activate your MediVault and transfer funds to your Wallet using the Fedhealth Member App. In addition, you can see how much you have left for the benefit year, and what your next instalment will be. Simply open the app, and click on the MediVault button.

4. Fedhealth Customer Contact Centre

Contact us, and one of our agents will take you through the process of activating your MediVault and transferring funds to your Wallet.

How is the MediVault instalment paid back?

Your MediVault instalment will be included in your monthly contribution, so you will only have one monthly debit order for your medical to a dietician and behavioural psychologist. This programme is available every two years.

5. Finding **network providers** in your area

On certain plans, you need to use Fedhealth Network Providers. We use the following networks:

- · Option specific GP Networks
- Option specific Hospital Networks
- Fedhealth Specialist Network

It's helpful to familiarise yourself with the various providers in your area. To do this, access the

'Fedhealth Locator' on the Fedhealth website,

Fedhealth Family Room or the Fedhealth Member App, which will provide you with a list of Fedhealth Network Providers.



5

6. Nominating your preferred GP

On the following Fedhealth options you enjoy unlimited nominated network GP benefits once you have reached your option's respective Threshold levels:

flexiFED 1; flexiFED 1^{Elect}, flexiFED 2, flexiFED 2^{GRID}, flexiFED 2^{Elect}, flexiFED 3, flexiFED 3^{GRID} and flexiFED 3^{Elect}.

On flexiFED 4^{GRID} and flexiFED 4^{Elect} you enjoy unlimited nominated network GP consultations from day one.

You also need to nominate a GP on myFED.

What you need to know about nominating a preferred GP:

- You need to nominate a GP on your option's respective GP Network
- Each beneficiary on your option can have a different nominated GP
- · You can nominate two GPs per beneficiary

How do you nominate your GP?

1. Fedhealth Family Room

- Login to the Fedhealth Family Room
- Go to the option 'Manage my membership'
- · Select 'Network Provider'
- Follow the prompts as provided on the screen

2. WhatsApp Chat, Fedhealth Member App Chat or LiveChat

You can start a conversation with one of our service agents via WhatsApp Chat, Fedhealth Member App or LiveChat (accessible from the website).

3. Phone the Fedhealth Customer Contact Centre
Contact us on 0860 002 153 with the GP's name and
practice number (if you have it), and an agent will

load the required nomination on your membership.

4. Email

Send an email to member@fedhealth.co.za with the GP's name and practice number (if you have it). Also indicate for which dependants this GP must be nominated. Remember to check if your GP is on our GP network.

Don't know if your GP is on our network?

Access our 'Provider Locator' tool on the Fedhealth website as well as the Fedhealth Family Room to check if your GP is on our network or not. You can also find other GPs who are on our network in the area you live in.



Specialist referral number
When visiting a specialist for a
PMB condition a specialist referral
number is required.
This number must be obtained by
your referring GP.

7. How to claim

The majority of your claims will most likely be submitted by your healthcare providers. But when you do need to claim, you can do so in the following ways:

- Login to the Family Room and submit your claim
- Use LiveChat accessible from the Fedhealth Family Room
- Use the Fedhealth Member App
- Use the WhatsApp service
- · Email claims@fedhealth.co.za

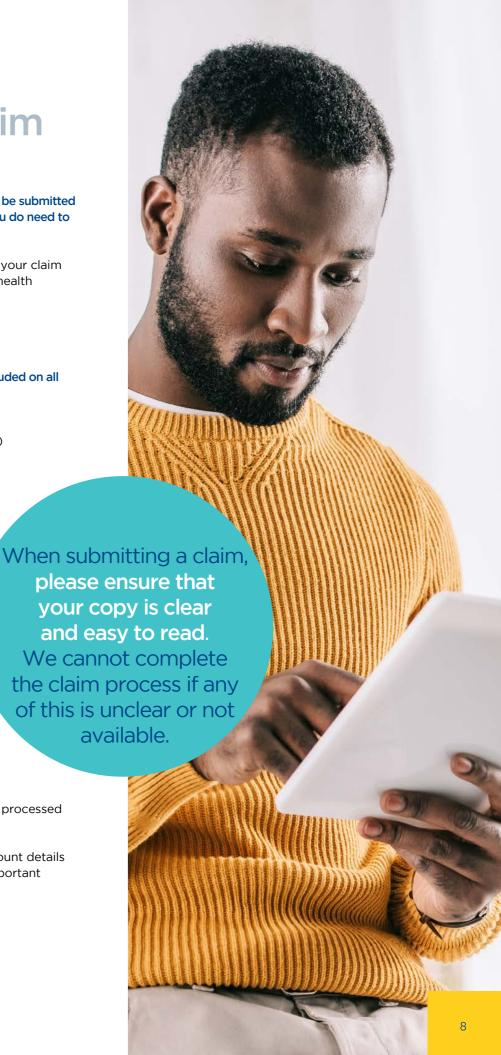
The following information needs to be included on all claims to ensure accurate processing:

- 1. Your Fedhealth membership number
- 2. The provider details (practice number)
- 3. The patient's name
- 4. The date of treatment
- 5. The relevant treatment codes (NAPPI or tariff codes)
- 6. The relevant diagnostic codes (ICD-10 code)
- 7. Proof of payment if the claim needs to be paid back to you

Monthly statements

Members will receive a comprehensive statement from Fedhealth once a month. The statements are also available on the Fedhealth Family Room, the Fedhealth Member App and the WhatsApp service.

- Member beneficiary status
- · Benefit summary
- Member's portion and provider claims processed
- Claims refunded to member
- Savings account details
- For flexiFED members: MediVault account details
- Information section which includes important messages from Fedhealth



7

8. How to get authorisation for a hospital event

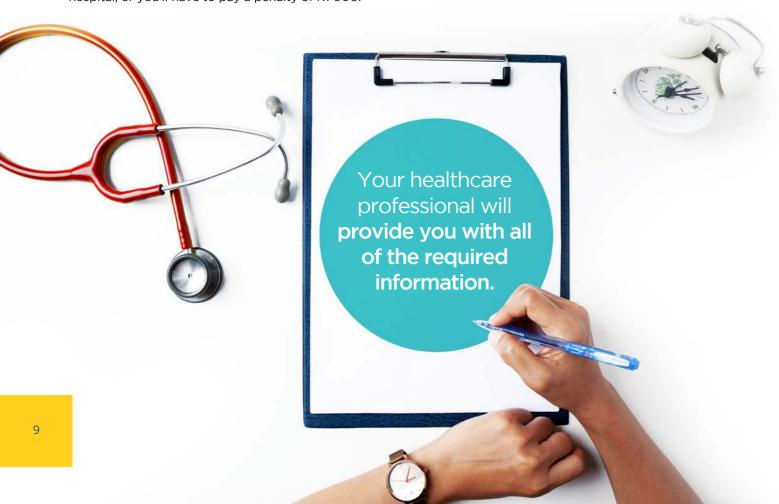
If you or one of your dependants needs to be admitted to hospital, you have to get pre-authorisation. We need the following information to process an authorisation:

- Are you being admitted as an in-patient or an out-patient?
- Date of admission
- Date of the procedure
- · Date of discharge
- Name of the hospital and/ or its practice number (if you have it)
- Name and practice number of the treating provider
- Diagnostic codes (ICD-10 code)
- Procedure/tariff codes
- You need to obtain an authorisation at least
 48 hours before your procedure is required.
- In an emergency, you must get an authorisation number within two working days after going to hospital, or you'll have to pay a penalty of R1 000.

If you cannot contact the Authorisation Centre yourself, your doctor, family member or the hospital can contact us on your behalf.

You can request authorisation by:

- Calling the Fedhealth Customer Contact Centre
- Submitting the request on the Fedhealth Family Room
- Submitting the request on the Fedhealth Member App
- Or via email: authorisations@fedhealth.co.za



9. How to access **post-hospitalisation treatment paid from Risk**

Post-hospitalisation treatment in the 30 days after your hospital visit is paid from your Risk benefit, however, you will need an additional authorisation number. *This benefit is not available on myFED.*

This treatment is subject to protocols, and the day of your discharge is counted as day 1 of the 30 days of the benefit. Only treatment as a result of a hospital event is covered under this benefit, and must be related to your original diagnosis.

Call **0860 002 153**, email us at **authorisations**@ **fedhealth.co.za** or use the Fedhealth Family Room. Please provide us with the following information:

- The type of treatment you require, e.g. physiotherapy, occupational therapy, speech therapy, general radiology, pathology tests and dietetics
- The duration of the treatment you require
- The treating provider's practice number

10. Getting authorisation for MRI and CT scans whether they're done in-hospital or not

Fedhealth covers specialised radiology like MRI and CT scans from Risk whether they are performed in-hospital or not. Co-payments apply depending on your option, but you have to obtain authorisation first to have this paid from Risk. Call **0860 002 153**, email us at **authorisations@fedhealth.co.za** or get in touch via **LiveChat**.



11. Getting **authorisation** for a visit to the **casualty ward**

Claims will be paid from Risk if:

- You visit the trauma unit of a clinic or hospital and are admitted into hospital immediately for further treatment
- You visit the trauma unit of a clinic or hospital for emergency treatment for a fracture, for example, and are not immediately admitted into hospital

A co-payment will apply to all non-PMB visits to the trauma unit of a clinic or hospital if you're not admitted to hospital directly, dependent on your option.

 Authorisation for the casualty visit must be obtained within two working days after the visit, to have the claim paid from your Risk benefit and to avoid a larger co-payment. In an emergency, you must get an authorisation number from us within two working days after going to hospital, or you will have to pay a penalty of R1 000.

If you cannot contact the Authorisation Centre yourself, your doctor, a family member or the hospital can contact us on your behalf. The same information as listed on page 9 (hospital authorisation) would be required.



12. How to register on the **Fedhealth Baby Programme**

Fedhealth offers a great baby programme for parents-to-be who are members of the Scheme.

To join the Fedhealth Baby Programme, call us on 086 116 016 or email info@babyhealth.co.za. You can join from 12 weeks into your pregnancy.

Please note: Once your new bundle of joy has arrived, you only have 30 days to add your baby to your Fedhealth membership underwriting free. This provides the baby with cover from their date of birth. If the request to add the baby follows after 30 days, then underwriting may be applied to your newborn. To add your baby, please complete the Newborn Registration Form which can be found on the Fedhealth website, visit the Fedhealth Family Room or ask your broker or HR manager to do it via the Broker or Employer Portal.



13. How to apply for the chronic disease benefit



To claim for medication under this benefit, your condition:

- Must appear in the list of chronic conditions, and
- Must meet a set of defined criteria to qualify for the benefit (referred to as clinical entry criteria). If you need information on the criteria, please contact us

STEP 1: Collect the information needed to apply

You'll need the following information to apply. If you need help gathering this information, please contact us.

- Membership number
- Dependant code
- ICD10 code of your chronic condition
- Drug name, strength and quantity
- · Prescribing doctor's practice number
- Diagnostic test results, e.g. Total Cholesterol, LDL, HDL, glucose tests, thyroid (depending on your condition).

STEP 2: Apply in one of the following ways

- Call Chronic Medicine Management (CMM): between 08h30 and 17h00, Monday to Thursday and 09h00 to 17h00 on Fridays. Phone 0860 002 153.
- Fedhealth Family Room: Go to www.fedhealth.co.za
 to access the Fedhealth Family Room. Simply click
 on Health > Request Chronic Pre-authorisation, and
 complete the form
- 3. Fedhealth Member App: Open the app, click on the medical aid icon, select 'Authorisation', select the 'dependant/authorisation type', and complete the form
- 4. Ask your doctor or pharmacist to apply on your behalf. They can do an online application or contact our Provider Call Centre on 0861 112 666.

STEP 3: Get a response right away

We will reply to your application right away. If we need more information, we will let you, your doctor or your pharmacist know exactly what information to give to us. If we don't approve the application, we will give you the reasons why, and you will have the opportunity to ask us to review our decision.

STEP 4: Receive a communication with your approved medication

If we approve your application, we'll send you a communication detailing your approved chronic medication.

Treatment guidelines

The Scheme has set up treatment guidelines for the chronic conditions on the Chronic Disease List (CDL) so that you have access to appropriate treatment for your condition. You will receive details of the treatment guidelines with your letter from CMM.

If there is a co-payment on your medicine

If the medicine your doctor has prescribed has a co-payment, because it costs more than the ceiling price given in the Medicine Price List, ask your pharmacist to help you to change it to a generic medicine we cover in full. If the medicine has a co-payment because it's not on the formulary, discuss a possible alternative with your prescribing doctor.

We will approve a chronic condition, not individual chronic medications

Thanks to our Disease Authorisation process, you can apply for approval of a chronic condition, as opposed to a single chronic medication. The Scheme will approve an entire list of medication for your specific condition (known as a basket of medicine). So, if your doctor should ever change your medication, you will most likely already be approved for it – provided it's in the basket.

You can view the approved medication for your condition in the Fedhealth Family Room. Simply click on Health > My authorisations > Select a dependant > Track authorisation type > Submit. When you need to change or add a new medicine for your condition, you can do this quickly and easily at your pharmacy with a new prescription, without having to contact Fedhealth at all.

To check which medicine is available in your condition's basket, call **Chronic Medicine Management** (CMM) between 08h30 and 17h00, Monday to Thursday and 09h00 to 17h00 on Fridays on **0860 002 153**.

14. How do I register with one of the Scheme's **courier pharmacies** to have my chronic medicine delivered to me?

To have your chronic medication delivered directly to you (home, work, temporary address or nearest Post Office), use one of our preferred providers for free-of-charge courier services. These are:

Clicks Direct Medicines

Clicks Direct Medicines offers free chronic medicine delivery to your home, work or nearest Clicks pharmacy. Submit your chronic prescription by vsiting: www.clicksdirectmedicine.co.za or call 0861 444 405.

Dis-Chem Direct Courier

Dis-Chem can deliver your repeatable prescription medication for free to your door. Simply email Dis-Chem to have your delivery arranged on careline@dischem.co.za or call 0860 347 243.

Please note that Dis-Chem requires your original prescription upon delivery of your order (if you haven't already handed it in at a Dis-Chem dispensary).

If you already obtain your chronic medicine from a Dis-Chem branch, you don't have to do anything, since the Dis-Chem retail and Dis-Chem Direct Courier systems are linked. Dis-Chem Direct Courier will therefore have access to your prescription.

But if need be, you can send an email with a valid prescription to direct@dischem.co.za

The following additional info will be required:

- Name and surname
- Fedhealth member number
- Contact details
- Phone/ cell number
- Email address

Dis-Chem Direct Courier will contact you to confirm the delivery address and payment process if required.

Medirite courier pharmacy

Call your closest Medirite pharmacy (situated in some Checkers stores), place an order and pay for it via bank transfer or medical aid. You can then book the delivery on the Mr D Food app, which will drop off the order at your door.

A flat service fee of R45 is applicable and a delivery fee of R5 to R15 will be charged depending on your area. Please call your nearest Medirite with any questions.

Pharmacy Direct

To get in touch with Pharmacy Direct you can:

- Phone the call centre on 0860 027 800 (Monday to Friday from 07h30-17h00)
- Send a Please call me to 083 690 8934 and they will contact you
- · Send an email to care@pharmacydirect.co.za
- Or visit www.pharmacydirect.co.za

Once you've registered as a client on the Pharmacy Direct website you can:

- Track your deliveries
- View your co-payments
- · Submit your new scripts for renewal





15. How do I register for Diabetes Care?

All Fedhealth members with diabetes will have automatic access to the Diabetes Care programme and its benefits, once they have registered their chronic condition for disease specific benefits.

When you register for Diabetes Care, we take all your other medical needs into account, including any other chronic conditions you may have. In addition, we continue to work with your doctor who looks after your chronic conditions in order to provide coordinated quality care. You can get your chronic medication from your pharmacy of choice.

Simply call **0860 002 153** or email **diabeticcare**@ **fedhealth.co.za**

16. Registering on the **Oncology Disease Management** Programme (cancer)

On diagnosis of cancer, it is important that you register on the Fedhealth Oncology Programme. You or your treating doctor can call them on **0860 100 572** to register. The programme aims to help your doctor to ensure the best cancer treatment and support for you.

Changes that are needed in your oncology treatment plan need to be given to ODM as soon as possible. Please email your treatment plan to cancerinfo@fedhealth.co.za

17. How to register for **AfA** (HIV Management)

Fedhealth provides unlimited cover for HIV treatment and preventative medicine. To qualify for this benefit, you must be registered on the Scheme's HIV disease management programme, AfA. You have access to the HIV medicine benefit only when you are registered.

AfA is a comprehensive HIV disease management programme providing access to:

- Anti-retrovirals and related medicines
- Post-exposure preventative medicine
- Preventative medicine for mother-to-child transmission
- · Post-exposure preventative medicine after rape.

The programme gives ongoing patient support and monitors the disease and response to therapy. To join AfA, call them in confidence on **0860 100 646**. Your doctor may also call AfA on your behalf.



18. How to access the Weight Management Programme

The Fedhealth Weight Management Programme is a 12-week biokineticist led programme for qualifying members who would like to kickstart their weightloss journey in a healthy way. It also provides access to a dietician and behavioural psychologist. This programme is available every two years.

Who qualifies?

Fedhealth members with the following parameters will be eligible for the programme:

- BMI \geq 30kg/m², or
- Men with a waist circumference ≥ 102cm, or
- Women with a waist circumference ≥ 88cm, or
- Other cases identified by a GP or BASA biokineticist supported by a motivation e.g. member with a BMI between 25.0kg/m² and 29.9kg/m² with diabetes and comorbidities.

To access this programme, call us on **0860 002 153** or ask your GP to apply on your behalf.

19. How to access the Conservative Back and Neck Rehabilitation Programme

Need spinal or back surgery?

You will need to participate in the Conservative Back and Neck Rehabilitation Programme and successfully complete it first before the surgery can be covered by the Scheme (not applicable to emergency treatment/ PMB). The programme focuses on active muscle reconditioning, improved flexibility, reduced pain and stiffness – in other words, a better quality of life without undergoing surgery.

How you can access the programme:

- Call us on 0860 002 153
- You could be identified by the Scheme through predictive modelling
- The Scheme might intervene prior to authorising your back and neck surgery
- Managers might refer their employees to be assessed for eligibility
- Referral by your GP or specialist.

20. Contacting our **Designated**Service Providers for non-PMB hip and knee re-placements

Should you need a planned hip or knee replacement (non-PMB), you need to use our DSPs, Joint-Care, ICPS Major Joints for Life (via the Life hospital group) and Care Expert (via Mediclinic but limited to maxima PLUS and maxima EXEC), to avoid a co-payment on your procedure.

For a list of ICPS and JointCare specialists, contact us on **0860 002 153** or via **icpservices.co.za**, and JointCare on **011 883 3310**.



21. Who to call in case of an emergency

Emergency Ambulance Services

As a Fedhealth member, you enjoy unlimited cover with Europ Assistance Ambulance Services. Simply call 0860 333 432 in case of an emergency.

Europ Assistance offers a range of emergency services:

- Emergency road or air response
- Medical advice in any emergency situation
- Delivery of medication and blood
- Patient monitoring
- Care for stranded minors or frail companions
- 24-hour Fedhealth Nurse Line

22. What to do if you've been in a car accident

If you were injured in a car accident, you may have to go through certain procedures with the Road Accident Fund before the Scheme will pay any claims. Please contact the MVA/ Third Party Recovery Department at Fedhealth for more information on **0800 117 222**.



23. How to use the SOS Call Me service

Our SOS Call Me service, powered by Europ
Assistance, allows you to get hold of Fedhealth
without any cost to you in case of emergency; to book
the MediTaxi service; or to contact the Fedhealth
Nurse Line.

 Save the number *130*3272*31# for EMS, Nurse Line and Medical Taxi as a contact on your phone (under Europ Assistance or a name you'll remember for emergencies); 2. In an emergency, choose this number and select the service (EMS, Nurse Line or MediTaxi). An SMS will be sent to the Europ Assistance Emergency Contact Centre who'll phone you back within the agreed emergency timelines for each service: EMS – 120 seconds; Nurse Line – 2 hours; and MediTaxi – 2 hours before pick-up.

24. How to use the Meditaxi service

MediTaxi is a medical taxi service available to qualifying Fedhealth members in Cape Town, Johannesburg, Pretoria and Durban.

Fedhealth members who've had hospital authorisations can access the 24/7 MediTaxi benefit to take them to follow-up doctor's appointments, if they've undergone an authorised operation or medical treatment that prevents them from driving.

MediTaxi provides transport from the member's home to the approved healthcare service provider such as physiotherapists, doctors, specialists or a radiology practice, and includes the return trip.

Booking the MediTaxi service

When you phone to book a trip, you need to provide your a) membership number, b) date of operation, and c) healthcare provider's details.

To access the MediTaxi benefit

Save the number *130*3272*31# for Emergency Medical Service (EMS), Nurse Line and MediTaxi as a contact on your phone (under Europ Assistance or a name you'll remember for emergencies).

When you need to book MediTaxi, you need to choose this number and select the service (EMS, Nurse Line or MediTaxi). An SMS will be sent to the Europ Assistance Emergency Contact Centre who'll phone you back within the agreed emergency timeline for the MediTaxi service: 2 hours before pick-up.

25. Making changes to your membership

As a principal member, you can add or remove dependants to/from your Fedhealth membership.

Adding or removing dependants

Only the principal member can add or remove dependants. To register or remove a dependant, you must fill in a Member Record Amendment Form and email it to: update@fedhealth.co.za, or you can visit the Fedhealth Family Room, go to 'Manage Membership' and then add or remove dependants.

We have to receive changes to your membership by no later than the 15th of the month to become effective from the 1st of that month. If a company pays your medical aid contribution, you must tell the salary department that you are going to make changes, as this will affect the contribution.

Who can be registered as a dependant?

- Your spouse or partner
- Your children
- Other family members if, according to the Scheme

Rules, they rely on you for financial care and support and have been approved by the Scheme

Criteria for child rates up to 27

Fedhealth will charge the child rate for your child dependants until they turn 27. However, the child needs to be either:

- A full-time student, who's living at home or in res at a tertiary institution; or
- Living at home, unmarried, and not receiving a regular income greater than the maximum social pension.

Adding a newborn baby

For babies to be covered on Fedhealth from birth, you must register them 30 days after they are born by filling in a Member Record Amendment Form and emailing it to update@fedhealth.co.za

Third generation babies (your adult child dependant's baby) will not be covered from date of birth and will be subject to normal underwriting. Fedhealth does not charge for the baby for the month in which the baby is born.

Additional documents needed for registering dependants:

Type of dependant	Extra document we may need
A newborn baby	A copy of the baby's birth certificate or notification of birth from the hospital. The baby's ID number when they are registered
A biological or adopted child over the age of 21 years	Proof of registration from a full-time tertiary institution for the current year if a full-time student, or an affidavit for the dependant confirming residency, employment, income and marital status
An adopted child	Proof of legal adoption
A foster child	Legal proof that the child is a foster child
A brother or sister, grandchild, nephew or niece, third generation baby	An affidavit confirming residency, employment, income and marital status of child and both parents
A parent or grandparent of the principal member	An affidavit confirming residency, employment, income and marital status
A spouse or partner	Marriage certificate, if available

Dependant reviews

Dependant reviews are conducted on an annual basis to determine eligibility.

- a) Annual student review: takes place annually in February. Three letters are sent monthly to you, two letters are sent as a reminder. A confirmation letter stating receipt/acceptance of information is sent and then the dependant remains on student status (child rates) for another year. OR if no response is received, we raise the contributions to adult status.
- b) Overage review: applies to child status dependants over the age of 27. This will take place annually linked to the birthdate of a dependant. Three letters are sent monthly to you, two letters are sent as reminder. A confirmation letter stating receipt/acceptance of information is sent and then the dependant remains on special status for another year. OR if no response is received, we terminate the dependant.
- c) Age review: refers to all dependants over the age of 21 except students and spouses. This takes place annually linked to birthdate of dependant. Three letters are sent monthly to you, two letters are sent as reminder. A confirmation letter stating receipt/acceptance of information is sent and then the dependant remains on child status for another year. OR if no response is received, we raise the contributions to adult status.

d) Special dependant review: refers to parents, siblings, grandparents, foster children, NOT including disabled dependants. This takes place on the anniversary of the start date of the dependant. Three letters are sent monthly to you, two letters are sent as reminder. A confirmation letter stating receipt/acceptance of information is sent and then the dependant remains on special status for another year. OR if no response is received, we terminate the dependant.

Year-end renewal change of option

During October, we advise you of plan changes for the next year, and you may select an option change.

The closing date is 30 November. Complete an Option Change Form and email it to us at renewals@fedhealth.co.za. In general, option changes are only allowed with effect from 1 January every year.

You can upgrade to a higher option

You can upgrade to a higher option with more comprehensive benefits anytime of the year, but only on diagnosis of a dread disease or in the case of a life-changing event, for example pregnancy. The option upgrade will only be allowed within 30 days of diagnosis. You will be required to provide supporting medical evidence. *This benefit is not available to myFED*



21

26. Leaving the scheme

If you want to leave Fedhealth, you must give us one calendar month's notice in writing. Paypoints must give us three months' notice.

Last contribution

If you pay at the start of the month for the previous month's cover, your last contribution will be deducted in the month after your last day of membership. We will deduct your last contribution by the third day of the month after your last day of membership.

Amount in Savings Account - if you spent less than you paid in

We pay the balance in your Savings Account to your new medical scheme's savings account five months after you've left Fedhealth.

This ensures that we can pay out any outstanding claims. You must provide us with the name of your new scheme as well as your membership number so we can transfer your Savings Account balance. If your new scheme does not have a savings component, we will pay the balance to you. Please make sure we have your latest banking details to make this refund.

Amount in Savings Account - if you spent more than you paid in

If you leave the Scheme and have spent more than the monthly contributions you have paid into the Savings Account, you'll have to refund us with the difference. You must make the refund within 10 days after the last day of membership.

Remaining a member after resigning from a company

If you wish to contribute as an individual member (Direct Paying Member), complete a Record Amendment Form along with new banking details for the payment of contributions. You can also inform us in writing, along with a copy of a bank statement, not older than three months and a copy of your ID. Also state that the banking details are for refunds.



27. How to **report** medical aid fraud, waste and abuse via the whistle-blower ethics hotline

Healthcare fraud can contribute directly and indirectly to the rise of medical costs, including your membership contribution. You have the power to help us prevent fraud for the greater good of all our members.

Fedhealth members are encouraged to use any of the dedicated Whistle Blowers hotline reporting channels to report any suspected medical aid fraud.

Seven ways to make a report to the Whistle Blowers ethics hotline

1. Call directly on toll-free number 0800 112 811

Use the dedicated Whistle Blowers hotline number to make a report via the live answering service.

2.SMS to 33490 or WhatsApp on +27 (0) 71 868 4792

Send your report via the SMS line from anywhere in South Africa at a cost of R1.50 or WhatsApp your report to Whistle Blowers.

3. Report online on www.whistleblowing.co.za

Visit the Whistle Blowers website to report and make your submission via the online report-ing platform.

4.Email to information@whistleblowing.co.za

Send an email of your report privately to Whistle Blowers.

5. Download and use the Whistle Blowers app

Download the secure Whistle Blowers app from Google Play or the Apple App Store. The app guides you through the reporting process with ease.

6. Post a letter of your report

Send a letter of your report to Whistle Blowers via post using the below details: Freepost KZN665, Musgrave, South Africa, 4062.

7. Fax your report

Send your report to Whistle Blowers via a fax line: Toll-free on 0800 212 689.

Remember, reports can be made anonymously or in confidence.



28. Important Fedhealth contact numbers and details

Medscheme Client Service Centres

For personal assistance, visit one of the following Medscheme Client Service Centres.

These branches are open Monday to Thursday 07h30 - 17h00, Friday 09h00 - 17h00 and Saturday 08h00 - 12h00

Bloemfontein: Medical Suites 4 and 5, First Floor, Middestad Mall, Corner West Burger and Charles Streets

Cape Town: Shop 6, 9 Long Street Cnr Long & Waterkant Streets, Cape Town

Durban: Ground Floor, 102 Stephen Dlamini Road, Musgrave, Durban

Port Elizabeth: 1st Floor, Block 6, Greenacres Office Park, 2nd Avenue, Newton Park

Pretoria: Nedbank Plaza, Ground Floor, Shop 17, 175 Steve Biko Street, Arcadia

Roodepoort: Shop 21 & 22, Flora Centre, Cnr Ontdekkers and Conrad Roads, Florida North, Roodepoort

Vereeniging: 27 Grey Avenue, Vereeniging

Contact us

Fedhealth Customer Contact Centre Monday to Thursday 08h30 - 17h00 Friday 09h00 - 17h00

Tel: 0860 002 153

Email: member@fedhealth.co.za

Claim submission: claims@fedhealth.co.za

Web: www.fedhealth.co.za

Postal address: Private Bag X3045, Randburg, 2125



Hospital Authorisation Centre

Monday to Thursday 08h30 - 17h00 Friday 09h00 - 17h00 Tel: 0860 002 153

 ${\it Email: authorisations@fedhealth.co.za}$

Web: www.fedhealth.co.za

Alignd

Tel: 0860 100 572

Email: referrals@alignd.co.za

Ambulance Services

Europ Assistance Tel: 0860 333 432

AfA (HIV Management)

Monday to Friday 08h00 - 17h00

Tel: 0860 100 646 Fax: 0800 600 773

Email: afa@afadm.co.za Web: www.aidforaids.co.za

SMS (call me): 083 410 9078

Chronic Medicine Management

Monday to Thursday 08h30 - 17h00 Friday 09h00 - 17h00

Tel: 0860 002 153

Email: cmm@fedhealth.co.za

Postal address: P O Box 38632, Pinelands,

7430

Disease Management

Monday to Friday 08h00 - 16h30

Tel: 0860 002 153

Email: dm@fedhealth.co.za

Fedhealth Baby

Monday to Friday 08h00 - 17h00

Tel: 0861 116 016

Email: info@babyhealth.co.za Web: www.babyhealth.co.za

Fedhealth Oncology Programme

Monday to Friday 08h00 - 16h00

Tel: 0860 100 572 Fax: 021 466 2303

Email: cancerinfo@fedhealth.co.za

Postal address: P O Box 38632, Pinelands,

7430

Fedhealth Paed-IQ 24 hour service

Tel: 0860 444 128

Fraud Hotline

Tel: 0800 112 811

MVA Third Party Recovery Department

Monday to Friday 08h00 - 16h00

Tel: 0800 117 222

MediTaxi

Dial *130*3272*31#

Quro Medical

Tel: 010 141 7710

Web: www.quromedical.co.za

SOS Call Me

Dial *130*3272*31#

USSD

*134*999*memberno#

Preferred Provider Pharmacies

Clicks

Tel: 0860 254 257

To locate a store, go to: www.clicks.co.za and select Store Locator

Dis-Chem

Care-Line: 0860 347 243

To locate a store, go to: www.dischem.co.za and select Store Locator

Medirite Pharmacy

Tel: 0800 222 617

To locate a store, go to: www.medirite.co.za and select Store Locator

To find an independent pharmacy near you, please visit www.icpa.co.za/find-a-pharmacy/

Pharmacy Direct

Monday to Friday 07h30 - 17h00

Tel: 0860 027 800

Fax: 0866 114 000/ 1/ 2/ 3/ 4

Email: care@pharmacydirect.co.za Web: www.pharmacydirect.co.za

SMS (call me): 083 690 8934

Clicks Direct Medicines

Tel: 0861 444 405

Email: directmedicines@dirmed.co.za

Dis-Chem Direct Courier

Tel: 011 589 2788

Email: direct.documents@dischem.co.za

Medirite Courier Pharmacy

Tel: 0800 010 701

Email: medirite.courier@shoprite.co.za



Fedhealth Customer Contact Centre 0860 002 153

Corner Ontdekkers Road and Conrad Street, Absa Building Block F, Florida, 1716 • Private Bag X3045, Randburg 2125

www.fedhealth.co.za

Please note: All Fedhealth benefits are subject to registered Scheme Rules, and as such, this document only aims to provide a summary of such benefits.

For the full Scheme Rules, please visit fedhealth.co.za or contact the Fedhealth Customer Contact Centre on 0860 002 153 to obtain a copy.